

Bi-Level PIR Sensor for High Bay Light









Description

The ANT-6-4T Highbay sensor and provides multi-level control based on motion and/or daylight contribution. It controls 0-10VDC LED drivers or dimming ballasts and as rated for wet and cold locations. All control parameters are adjustable via a wireless configuration tool.

Specifications

Power Supply: 12-24V DC, .50mA

Dim Control Output: 0-10V, max. 25mA sinking current

Remote Range: 50ft indoor, no backlight

Detection Radius: 20% / 50% / 75% / 100% (1-8m)

Mounting Height: 40ft Max

Time setting: 10s / 1min / 5min / 10min / 15 min / 20min / 30min / 60min

Light-control: 24H / 10LUX / 30LUX / 50LUX

Temperature: -20°C~60°C

IP Rating: IP65

Warning

Note: Warm up time is 40 seconds after the sensor connects input power initially, the light will power on for 40 seconds, then

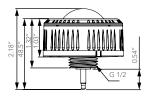
go to to dimming to work normally.

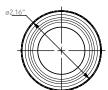
Note: Factory Default Setting: 100% sensitivity, Hold on Time: 5 min, Daylight sensor is ♥, Dimming level: 30%,

Dimming time: 60 minutes.

Note: Any time settings are changed by remote control, the LED light will flash on/off to confirm.

Dimensions







Corridor Function

3 levels of the light control: 100%--dimming light (0%, 10%, 30%, 50%) --off, 2 selectable delayed wait time: motion hold stand-by time, Selectable daylight threshold



With sufficient natural light, the light does not switch on when presence is detected



With insufficient natural light, the sensor switches on the light automatically when presence is detected



After hold-time, the light dims to stand-by level if the surrounding natural light is below the daylight threshold.



Light switches off automatically after the stand-by period elaoses

Daylight Sensor Function

Open the smart photocell sensor by pushing 1 when the remote control is in setting mode.



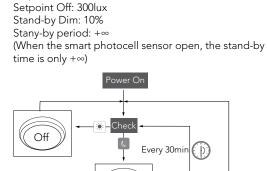
The light switches on at 100% when there is movement detected.



The light dims to stand-by levels after



The light remains in dimming level at



Settings on this demonstration:

Hold-time: 30mins

Setpoint On: 50lux

1 ≤ 3 goes in cycle at night ···

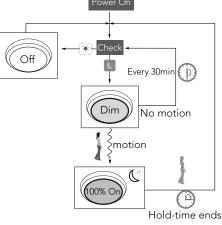
100% on when movement detected, and dims to 10% in long absence.



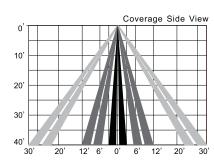
When natural light levels exceed setpoint off to light, the light will turn off even if the space is occupied.

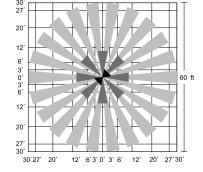


The light automatically turns on at 10% when natural light is insufficient (no motion)



Sensor Coverage





Daylight Harvesting Function setting by Remote Control in Manual of RC-100



Project Name	
Catalog #	
Job Type	
Prepared By	
Notes	

Ordering Information

Part #	Description
ANT-6-4T	Sharkward 12-24V DC 0-10V Plug And Play PIR Sensor